#630: TOPLINE ETHERAL PHASE II TRIAL DATA

Roger Bullock¹; Michael Ropacki¹; Mercè Boada²; Stuart Ratcliffe³; David Watson⁴; Sonia Gutiérrez¹; Jordi Xaus¹; Carlos Buesa¹
1- Oryzon Genomics SA, Clinical Department, Cornellà De Llobregat, Spain, 2-Fundació ACE. Institut Català de Neurociències Aplicades, Research Center and Memory clinic, Barcelona, Spain, 3-St. Pancras Clinical Research, Clinical Research, London, United Kingdom; 4- Alzheimer's Research and Treatment Center (ARTC), Wellington, FL, US

OBJECTIVES:

ETHERAL is a randomized, double-blind, parallel-group, placebo-controlled, 12-month phase II trial to evaluate safety and tolerability of two doses of vafidemstat (0.6 mg & 1.2 mg) in a mild-to-moderate Alzheimer's disease (AD) population. Interim 6-month analyses from ETHERAL-EU, presented at AAT-AD/PD-2020, confirmed vafidemstat was safe and well-tolerated. Topline 12-month results from ETHERAL-EU and ETHERAL-US, including safety, efficacy and biomarker data are presented in this poster.

METHODS:

ETHERAL-EU and ETHERAL-US trials were conducted under essentially identical protocols, including a 6-month double-blind placebocontrolled treatment period followed by a double-blind non-placebo controlled 6-month extension period, where placebo subjects were randomized to vafidemstat 0.6 or 1.2 mg. Subjects previously treated with vafidemstat maintained their original dosing (Fig. 1).

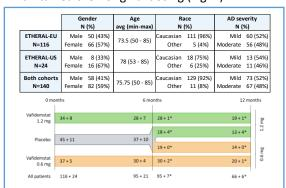


Fig. 1: Demographics and subject randomization for ETHERAL (ETHERAL-EU + US studies). * ETHERAL-US was terminated prematurely due to COVID-19 pandemic

HIGHLIGHTS:

- Primary endpoint met: Vafidemstat treatment for 12 months was safe and well tolerated in AD patients
- Vafidemstat reduced CSF levels of the well-described inflammatory biomarker YKL-40
- CSF levels of NFL, a neuronal damage marker, showed also a trend in reduction with treatment
- Preliminary analysis shows no effect of vafidemstat treatment on clinical scales compared to placebo

RESULTS:

116 recruited subjects were randomized into ETHERAL-EU and 24 subjects in ETHERAL-US, for a combined N = 140. ETHERAL baseline demographics and subject randomization are presented in Fig.1.


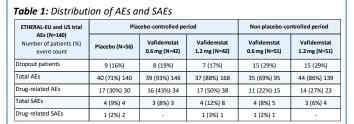

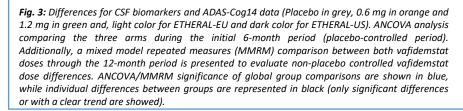


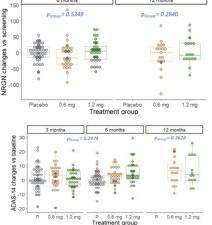
Fig. 2: Drug exposure and LSD1 occupancy at day 26, compiled data (light color for ETHERAL-EU and dark color for ETHERAL-US).

Vafidemstat was safe and well tolerated, with only 2 drug-related SAEs reported in the placebo and 2 in the treatment arms. No clinically relevant differences were observed on the number of drop-outs, AEs or SAEs between study arms (Table 1).









Treatment exposure between both vafidemstat doses (0.6 and 1.2 mg) was proportional and both doses achieved high LSD1 target engagement (Fig. 2). No statistically significant differences between study arms were observed during the placebocontrolled 6-month period on the ADAS-Cog14 (Fig. 3), MMSE or CMAI scores in any of the trials. Complete analysis of the data, as well as other endpoints such as the CogState Brief Battery or volumetric MRI are still ongoing.

Nevertheless, ETHERAL has provided human pharmacological evidence of vafidemstat's effects in the CNS. As seen in Fig. 3, vafidemstat significantly reduced overall protein levels of proinflammatory YKL40 in CSF during the 6-month placebo-controlled period. These reductions in YKL40 CSF levels were maintained after 12-month treatment (Fig. 3).

The impact of vafidemstat is further supported by a clear trend in reducing CSF levels of the neurofilament light chain (NFL), a marker of neuronal damage, in the high dose group. There were no significant differences in CSF-measured neurogranin globally or between groups at 6- or 12-months (Fig. 3).

CONCLUSION:

ETHERAL is the first epigenetic Phase II trial in AD. 12-month treatment data supports that vafidemstat was safe and well-tolerated in a mild-to-moderate late onset AD. CSF levels of inflammation (YKL40) and neuronal damage (NFL) biomarkers were reduced by the treatment.